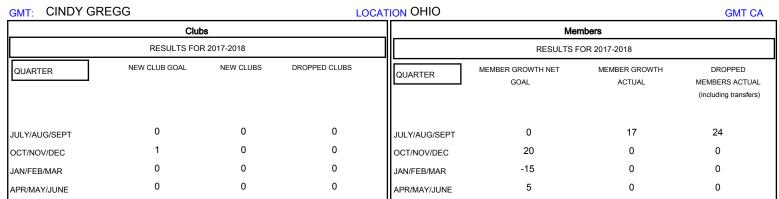
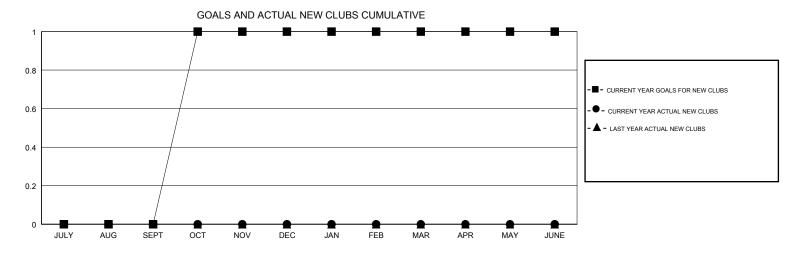


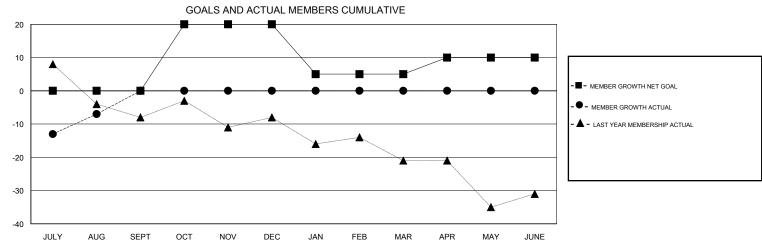
## MONTHLY MEMBERSHIP PROGRESS REPORT

District 13 OH7

Results as of: 08/31/2017







DROPPED CLUBS: 0  DROPPED MEMBERS		15 CLUBS OF 55 ADDED 1 OR MORE NEW MEMBERS	GENDER DISTRIBUTION  MALE 1,013 (68.12%)  FEMALE 474 (31.88%)  Women Percentage Fiscal Year Goal: 34%	
DECEASED	4	CLICK HERE FOR CUMULATIVE  MEMBERSHIP DATA	TOTAL FAMILY UNIT MEMBERS	350
CLUB CANCELLED	0			176
OTHER	20		FAMILY MEMBERS PAYING HALF  DUES  1	176
TOTAL	24			